

23 Oct 2019

What's New in Manhattan 4.0

Core and Classic UI Release 3rd November



Terminology

Core + Classic UI + Unity UI

Unity UI

- New modern user interface, developing since 2017, integrates with CRM (SFDC, MSD, C4C), touch devices ready
- Technology: React (PA, PB, Dashboards, Master Data), Ember (QC, PM, RM)

Classic UI

Original user interface, developing since 2011, not for touch devices, contains all available functionality (except some of the features since 2019)

Core

Backend, Server, Database, API. Necessary for Classic UI and Unity UI to work



Releases and Versions

Past / Near Future

Previous Release

- Core + Classic UI
 - □ Bramble 3.7
 - Patch Releases (PR): 3.7.X
 - PR1 = 3.7.1
- Unity UI
 - Seattle <u>1.40</u>
 - Patch Releases: 1.40.X

This and Future Releases

- Core + Classic UI
 - Manhattan 4.0.0
- Unity UI
 - ☐ Manhattan 4.0.0
- Patch Releases:
 - Core + Classic UI only: 4.0.X
 - ☐ Unity UI only: 4.0.X
 - Core + Unity UI: 4.X.0
 - PR1 = 4.1.0



Release Schedule

Manhattan 4.0 Release

- Core + Classic UI
 - ☐ Sunday 3rd November 2019
 - Customers on Shared environments will be updated automatically
 - Dedicated environments will be upgraded on request please contact our support team
- Unity UI
 - Mid of November 2019
 - Customers set up to use our latest release version will automatically get this release this will mostly affect customers using Unity UI version Pfaffenhofen
- Core and Unity UI are strongly advised to be updated to the latest versions





Core + Classic UI / Release 3rd November 2019

PriceAnalyzer Enhancements

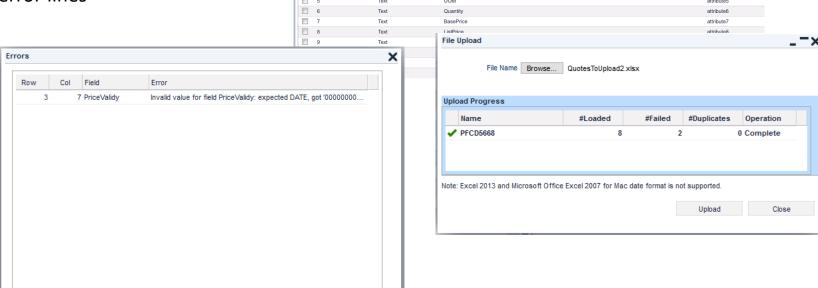
- Datapoints Exclusion in Charts
- Logarithmic Axes in Charts
- Latitude and Longitude support for Highmaps
- Enhanced data upload functionality (faster, larger volume, better error handling, error messaging and stability)



PriceAnalyzer

Data Upload / Import / Export

- Display of all errors
- Automatic Data Source creation
- ZIP file with definition for easy import
- Data Feed with error lines



Data Source must have one or more key field(s)

ManhattanTransactions [DMDS.ManhattanTransactions

3

4

Logic: $\checkmark \mathcal{S}$ Fields of ManhattanTransactions [12]

Data T...

Label InvoiceLineID

ProductID

attribute1



PriceAnalyzer

Charts Improvements

- Mouse Click to exclude selected point in:
 - ☐ Bar & Line Chart
 - Boxplot Chart
 - Data Table
 - Heatmap Chart
 - Pie Chart
 - Scatter Chart
 - ☐ Time Series Chart
- Logarithmic Axes
- Latitude and Longitude support for Highmaps





		○韓土自る覆り縁の
~	Options	<u> </u>
	Title :	
	Subtitle :	
		Hide legend
		Hide tooltips
		Disable drill down
		Disable zoom
	X Label :	
	X Min :	
	X Max :	
		✓ Logarithmic X Axis
	Y Label :	
	Y Min :	
	Y Max :	
		✓ Logarithmic Y Axis



Core + Classic UI / Release 3rd November 2019

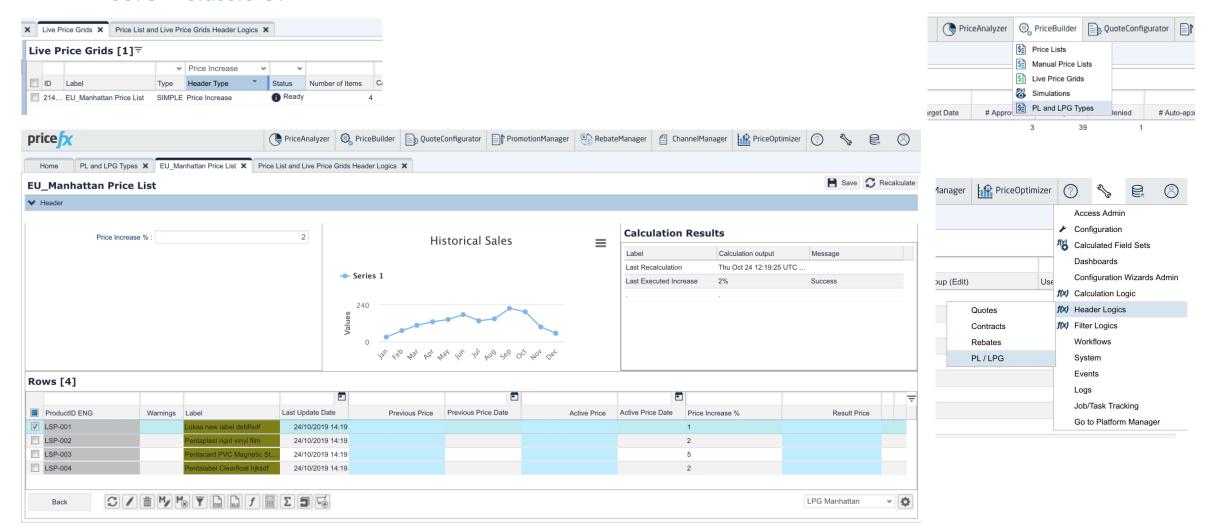
PriceBuilder Configurable Headers

- For Price Lists and Live Price Grids
- Configurable Groovy Header Logic (similar to QuoteConfigurator) to display header inputs, summary outputs and charts above the PL or LPG
- Can display overview of the whole price lists
- Can have some drivers for the line items (coefficients, price increase, etc)
- Live Price Grid and Price List Header Types
 - Determines which Groovy logic will be used to run the PL or LPG header
- Live Price Grids can have dynamic attributed columns set via Groovy Logic



Price Lists and Live Price Grid Headers

Core + Classic UI





Core + Classic UI / Release 3rd November 2019

PriceOptimizer Enhancements

- Cross-Sell and Upsell recommendations API ready for further development in Unity UI QuoteConfigurator
 - 4 initial categories for recommendations of products (visible in Unity UI in Q1 2020):
 - For selected customer based on historical transactions
 - For segment where the selected customer belongs to, based on historical transactions
 - Related to selected products (often bought together) based on historical transactions
 - Related to selected products (often bought together) based on manual relations through Product references
- Segmentation and Optimization logics now merged into one which has been split up (for better maintainability) into these parts: A. Main logic containing the Definition elements + Init/Summary elements for the Calculation Steps; B. One logic for each Calculation Step; C. One Analysis logic.
- Improve usability, logging and scalability
- Scoring and Pricing steps can newly run in a distributed calculation



Core + Classic UI / Release 3rd November 2019

- Internal Requirements to increase efficiency
 - Requirements driven by Solution delivery to make configuration easier and faster
 - Dynamic configuration inputs in dashboards simplification of dashboards configuration
 - Possibility to schedule jobs with dependencies
- When a document creation workflow is finished, the document (quote, contract, rebate agreement) can be automatically submitted for approval preventing users from making further changes in it. This option can be enabled in Configuration
- Document creation workflow can be restarted at its last step when the document (quote, contract or rebate agreement) is rejected in the approval process. This allows user in the document creation workflow to rework the rejected document. This option can be enabled in the Configuration section
- Configuration Wizard can have a button to perform to multiple steps
- Price List can be recalculated immediately upon user's request



€4.90

€4.90

€4.90

€4.90

€4.90

€4.90

€4.90

€4.90

€4.90

€4.90

€4.90

€4.90

€4.90

€4.90

€4.90

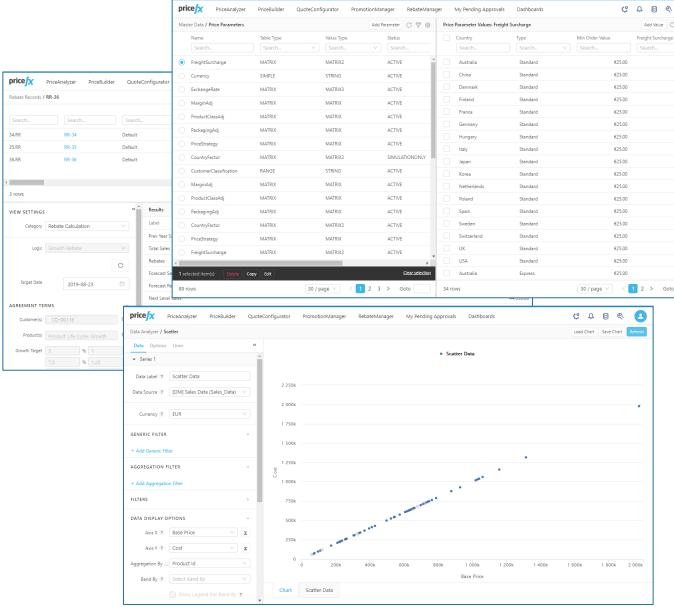
€7.90



Manhattan Release

Unity UI / Mid November 2019

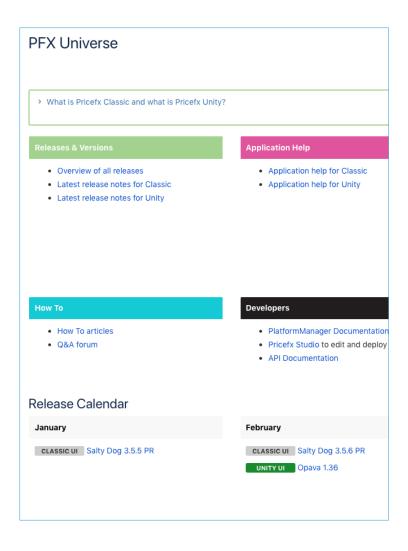
- PriceAnalyzer
 - Charts (12 types + Data Table)
 - Datamart Viewer
- PriceBuilder
 - Price Lists + Live Price Grids
 - Simulations
- RebateManager
- Master Data management
 - Products + Customers + Price Parameters
- User Administration
- Dashboards
- Home Page







Public Documentation and Release Notes



- Public Pages > uni.pricefx.euDocumentation
 - Release Notes
 - Release Calendar
 - Product Feedback

